

Doorlites

www.trimlite.com



Homes come in every shape, size and design. So, whether your home is old or new, big or small, Contemporary or Colonial, finding a glass style that compliments what you have is important.

Our designers understand this. They have created designs that are simple to intricate, clear to obscure. This is where solid metals, textured and beveled glass come together to create true works of art. Everyone is different and so are our designs.

Let Trimlite help you create a front entrance that will be the focal point of your home and a true reflection of your taste and style. So now, it's your time to choose.




TABLE OF CONTENTS

	Adelaide	Patina	18-19	Star	Brass and Zinc	39
	Artisan	Patina	22 - 23	Sullivan	Sandblast	10
	Auburn	Patina	16 - 17	Verona	Forged Iron	37
	Canterbury	Patina	33	Waterton	Patina	11
	Everton	Patina and Zinc	34 - 35			
N.	Granville	Patina	8-9			
	Harlow	Patina	24 - 25	Internal Blinds	Raise, Lower and Tilt	44 - 45
	Hollister	Patina	14 - 15	Internal Grids		49
	Lexington	Patina	30 - 31	Mid-Century M	odern Doors	40 - 43
	Madison	Castlite Glass	27	One Lites		48
	Modena	Patina and Zinc	12-13	Wenting Venting		46 - 47
	Niagara	Brass, Patina and Zinc	26	Privacy Guide		4 - 5
	Pinehurst	Forged Iron	36	Specifications		6 - 7
	Riverton	V-Groove	38			
	Royston	Patina	32			

PRIVACY GUIDE

Trimlite offers an extensive line of designs to choose from and the degree of openness or obscurity varies considerably. To help your decision making process we have photographed each design under controlled circumstances so that you can see the difference. With each picture, we have included a number which represents the 'Privacy Level' for that particular design. This number will be referenced on the individual product page as well. Note: this 'guide' is subjective. It should only be used when comparing Trimlite designs.

FI: FORGED IRON B:BRASS P: PATINA Z:ZINC





COMPLETELY CLEAR

Objects can be clearly seen through the glass from the opposite side.

DIFFUSED/DISTORTED

Objects are distorted, but can still be detected from the opposite side.

COMPLETELY OPAQUE

Only light will travel through from the opposite side.







Pinehurst P36 | FI



Riverton P38



Royston P32 | P



Star P39 | B.Z



Sullivan P1O



Verona P37



Waterton P11 | P

Please Note: Due to ongoing product development Trimlite reserves the right to make changes in design, materials and specifications without notice. Please contact your dealer for more information.

Doorlites featured in either smooth (white) or woodgrain (stained) fiberglass doors. Some exceptions apply. Door slabs supplied by Plastpro, inc., a leading manufacturer of fiberglass door products. Contact your dealer for a complete list of Plastpro products available in your area.



SPECIFICATIONS

CONSTRUCTION

- Handcrafted, our decorative glass panels stay true to their stained glass roots.
- Our selection of premium art glass and bevels, which makes our designs come to life, are hand cut and fitted. Careful consideration is given to choosing textures, complementing elements are crucial to a design's given appeal.
- Using solid metals, where all of the joints are soldered by hand, ensures the panels will be strong enough to withstand daily use.
- Once assembled, the panel undergoes a thorough cleaning and inspection process. This attention to detail is our assurance of quality to you.

GLASS VARIATION

Decorative pattern glass is handmade. Through this process, slight imperfections or discolourations are inherent characteristics of all handcrafted glass. Bubbles or seeds, slight surface flaws and subtle variations in textures vary depending on the pattern. Some glass patterns, like Swirl and Drawn, are more likely to have these inclusions. They are not considered defects.



Swirl Glass Detail



Drawn Glass Detail

CAMING OPTIONS

Hand soldered metals in 3 finishes. See individual product pages for availability.



Brass Caming Subtle gloss finish that defines luxury and style.



Patina Caming Black satin finish offers a rustic or antique look to your home.



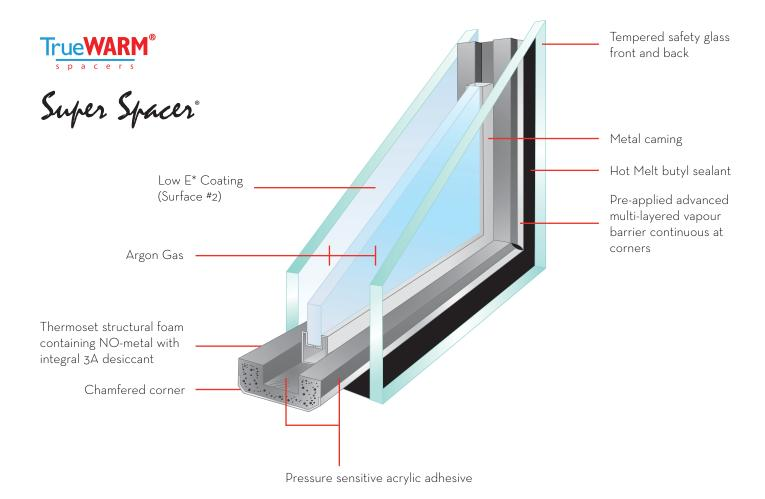
Zinc Caming Brushed chrome appearance brings a contemporary look to your entrance.

INSULATING SYSTEM

All Trimlite Decorative Doorlites are made with Super Spacer® Cushion Edge™, a flexible, U-shaped, silicone foam tape product used to wrap around and cushion our center decorative panel. Featuring a vapor barrier backing, the product used in combination with Hot Melt butyl, provides a superior Warm-Edge seal.

PERFORMANCE FEATURES

- Warm-Edge Benefits: Superior silicone foam insulation, low thermal conductivity
- Silicone Foam Features: Excellent UV resistance and extreme temperature performance
- Dual-Seal Performance: Chamfered corners for increased sealant depth
- Tempered Safety Glass for your piece of mind
- Low E* with Argon Gas for your comfort



All Trimlite Doorlites are certified by the National Accreditation and Management Institute, Inc. (NAMI).

All Trimlite products are energy tested. Consult your dealer for specific energy ratings.

Warranties: Our products are covered by separate limited warranties. Please contact your dealer for more information.

SuperSpacer®, TrueWarm® and Cushion Edge™ are all registered trademarks of Quanex Building Products.

*Our doorlites are available with Low E and Argon. However, some exceptions may apply. Contact your dealer for more details.

Granville

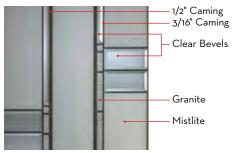




0848 / 2248 / 0848



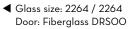
O836 / 2236 / O836



Patina




Privacy Guide. See pages 4 and 5.





0764 / 2215* / 0764



O764 / 2264 / O764 with Transom

 $^{^{\}ast}$ Shown in the Plastpro Shaker 3 panel fiberglass door. Available in 2/8, 2/10 & 3/0 x 6/8.

Sullivan








-	
Ш	
0040 / 0	248 / 0848

1	Sullivan	0836	2236	0848	2248	0764	2064	2264	
	Sandblast		-	•	-	•	•	•	
NOTE: Transom available. Please refer to page 50 for more information									





Privacy Guide. See pages 4 and 5.



0764 / 2064 / 0764


Waterton



0848 / 2248 / 0848



O836 / 2236 / O836





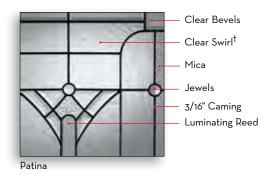
0764 / 2208 / 0764

Waterton	0836	2236	0848	2248	0764	2264	2208
Patina	•	-	•	-	•	•	-
NOTE: Tran	som avail	able. Plea	ase refer	to page 5	0 for mo	e inform	ation



• Privacy Guide. See pages 4 and 5.

 $^{^{\}dagger}$ Swirl glass often contains small bubbles/surface imperfections. They are not considered defects. See page 6 for more information.




Modena





2236 / 2236 Zinc



O764 / 2215 Patina (x3)



2515* / O764 Patina



O848 / 2248 / O848 with Transom Zinc


- * Shown in the Plastpro Craftsman 6 panel fiberglass door. Only available in 2/10 & 3/0 x 6/8. Not available in steel. Optional matching Dentil Shelf available.
- $\ensuremath{^{**}}$ Shown in the Plastro Shaker 3 panel fiberglass door. Available in 2/8, 2/10 & 3/0 x 6/8.



Mainlites and Sidelites are reversible. Simply rotate the insert to create the look that works for you.



O764 / 2215** / O764 Patina




PRIVACY

Privacy Guide. See pages 4 and 5.

Hollister









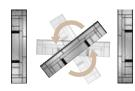
2215**



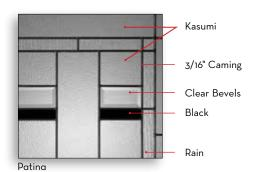
0764 / 2215* / 0764



O836 / 2236 / O836



Sidelites are reversible. Simply rotate the insert to create the look that works for you.



PRIVACY

Privacy Guide. See pages 4 and 5.



O848 / 2248 / O848 with Transom

- * Shown in the Plastpro Shaker 3 panel fiberglass door. Available in 2/8, 2/10 & 3/0 x 6/8.
- ** Shown in Plastpro Fir Shaker 3 panel fibreglass door. Available in 2/8, 2/10 & 3/0 x 6/8.



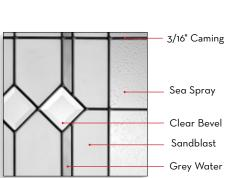




O836 / 2236 / O836









O848 / 2248 / O848 with Transom

- * Shown in the Plastpro Craftsman 6 panel fiberglass door. Only available in 2/10 & 3/0 x 6/8. Not available in steel. Optional matching Dentil Shelf available.
- ** Shown in the Plastpro Shaker 3 panel fiberglass door. Available in 2/8, 2/10 & 3/0 x 6/8.



Patina

Privacy Guide. See pages 4 and 5.

1	Auburn	0836	2236	0848	2248	0764	2264	2215	2515	2210C
	Patina	•	-	•	•	-	-	-	•	-
	NOTE: Transom ava	ailable. Pl	ease refe	r to page	50 for m	ore infor	mation			



Adelaide









2215**



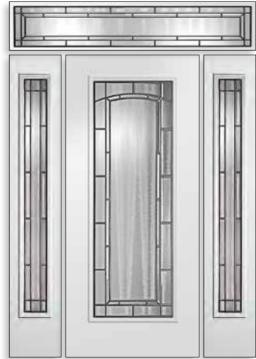
2515* / 0764



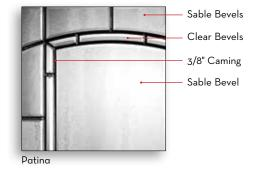
0848 / 2248 / 0848



2210C



O764 / 2264 / O764 with Transom





Privacy Guide. See pages 4 and 5.

- * Shown in the Plastpro Craftsman 6 panel fiberglass door. Only available in $2/10 \& 3/0 \times 6/8$. Not available in steel. Optional matching Dentil Shelf available.
- $\ensuremath{^{**}}$ Shown as The Plastpro Fir Shaker 3 panel fiberglass door. Available in 2/8, 2/10 & $3/0 \times 6/8$.





Artisan









0764 / 2215** / 0764

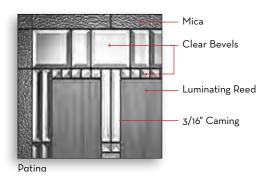


O848 / 2248 / O848 with Transom

- * Shown in the Plastpro Craftsman 6 panel fiberglass door. Only available in 2/10 & 3/0 x 6/8. Not available in steel. Optional matching Dentil Shelf available.
- $\ensuremath{^{**}}$ Shown in the Plastpro $\,$ Shaker 3 panel fiberglass door. Available in 2/8, 2/10 & 3/0 x 6/8.



O880 / 2280 / O880 (8ft entry)





• Privacy Guide. See pages 4 and 5.





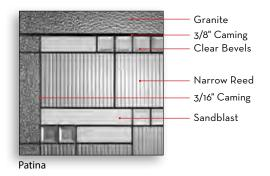




0764 / 2264 / 0764 with Transom

- * Shown in the Plastpro Craftsman 6 panel fiberglass door. Only available in 2/10 & 3/0 x 6/8. Not available in steel. Optional matching Dentil Shelf available.
- ** Shown in the Plastpro Shaker 3 panel fiberglass door. Available in 2/8, 2/10 & 3/0 \times 6/8.







Privacy Guide. See pages 4 and 5.

Harlow



Niagara



Madison



O836 / 2236 / O836



0848 / 2248 / 0848



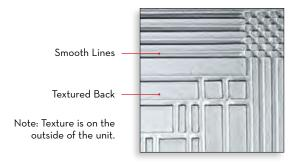
0764 / 2264 / 0764



Madison	0836	2236	0848	2248	0764	2264				
Castlite										
NOTE: Transom not available for this design.										




Privacy Guide. See pages 4 and 5.







▲ Glass: Everton O764 / 842RD / O764 Patina Door: Steel, not available in fiberglass Sidelite: Steel, not available in fiberglass





Lexington



Lexington	0836	2236	0848	2248	0764	2264	2208	2215	2515	
Patina	-	•	•	•	-	-	-	-	-	
NOTE: Transom	NOTE: Transom available. Please refer to page 50 for more information									

▲ Glass size: 2248 / 2248 Door: Fiberglass DRS49



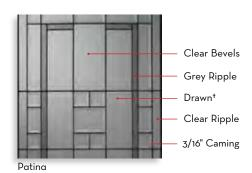















• Privacy Guide. See pages 4 and 5.



O764 / 2515* / O764 with Transom

- * Shown in the Plastpro Craftsman 6 panel fiberglass door. Only available in $2/10 \& 3/0 \times 6/8$. Not available in steel. Optional matching Dentil Shelf available.
- ** Shown in the Plastpro Shaker 3 panel fiberglass door. Available in 2/8, 2/10 & 3/0 x 6/8.
- [†] Drawn glass often contains surface imperfections. They are not considered defects. Seee page 6 for more information.

Royston

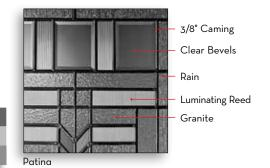




- Privacy Guide. See pages 4 and 5.
- * Shown in the Plastpro Craftsman 6 panel fiberglass door. Only available in $2/10 \& 3/0 \times 6/8$. Not available in steel. Optional matching Dentil Shelf available.
- ** Shown in the Plastpro Shaker 3 panel fiberglass door. Available in 2/8, 2/10 & 3/0 x 6/8.

ı	Royston	0836	2236	0848	2248	0764	2264	2208	2215	2515
П	Patina		-	-	-	-	-	-	-	•
				_						

NOTE: Transom available. Please refer to page 50 for more information.



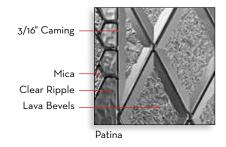
Canterbury





Privacy Guide. See pages 4 and 5.

Canterbury	0836	2236	0848	2248	0764	2264	1842OV	2210C
Patina	-	-	-	-	-	-		•
NOTE: Transom	available.	. Please re	efer to pa	ge 50 for	more info	ormation		



Everton

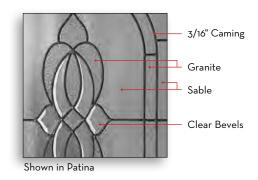




O764 / O842RD* / O764 Patina



O836 / 2236 / O836 Patina





0848 / 2248 / 0848 Zinc




 $\mbox{O764}\,\slash\,2264\,\slash\,0764$ with Transom Zinc



Privacy Guide. See pages 4 and 5.

^{*}Shown in a steel door, Not available in fiberglass


Pinehurst




Pinehurst	0848	2248	0764	2064	2264
Forged Iron	•	•	•	-	•
NOTE: Transom available. F	Please ref	er to pag	e 50 for n	nore info	mation.



• Privacy Guide. See pages 4 and 5.





Mainlites and Sidelites are reversible. Simply rotate the insert to create the look that works for you.

Verona	0848	2248	0764	2264
Forged Iron	-	-	-	-
NOTE: Transom available. Please refe	r to page	50 for mo	ore inforn	nation.




Privacy Guide. See pages 4 and 5.

Riverton

Glass size: O764 / 2515* / O764 Door: Fiberglass DRG6C w/ Dentil shelf Sidelite: Fiberglass SLGOO



Privacy Guide.See pages 4 and 5.





^{*} Shown in the Plastpro Craftsman 6 panel fiberglass door. Only available in 2/10 & 3/0 x 6/8. Not available in steel. Shown with Dentil Shelf option.

Riverton	0836	2236	0848	2248	0764	2064	2264	2215	2515			
V-Groove												
NOTE: Transom not available for this design.												

^{**} Shown as Plastpro Shaker 3 panel fiberglass door.


Available in 2/8, 2/10 & 3/0 x 6/8.






MCM Frames


With a clean profile and a smooth white finish, this frame truly completes the Mid-Century Modern look. This extruded PVC product provides maximum performance and durability. The unique inset strip design also covers the screws, ensuring a complementary look inside and out.




Note: Our MCM frame do not require painting. If you choose to paint this frame, you must use a heat reflective paint specifically designed for PVC. Follow paint manufacturers' directions for best results.



MCM Size & Layout Options





Internal Blinds Between Glass



MAINLITES











2064 or 2264 2080 or 2280 (8ft entry)


SIDELITES













BENEFITS

- Blinds between glass require no dusting
- No exposed cords
- Sealed glass unit increases energy efficiency
- One control system provides raise/lower AND tilt options in one easy operator design
- Available in Low E & Clear Glass*

^{*}Contact your local dealer for complete list of sizes and glass options available in your area.

Venting Doorlites - "EZ" LIFT



Our new EZ Lift vent incorporates a spring assist, making it very easy to operate. No more bending down. Simply unlock, and adjust.

- All precision injection molded parts
- Spring assist for easy operation
- Maintenance free
- Cam lock for your piece of mind
- Removable screen
- Full half vent for maximum air flow



Locking Latch



Window Handle for Easy Operation







Note: "EZ" Vent only available in sizes shown.

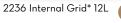
2064

HALF VENT











- All precision injection molded parts
- Ergonomic handle design combines functionality with a modern look
- Reinforced latch system allows for travel free operation
- Removable screen
- * Grid options see details on p. 49
- ** See Rain Glass close-up on p. 48

Note: Contact your dealer for a complete list of Grid & Glass options available in your area.



VENT EXTENSIONS

Now you take our standard half vent and make it into a full view insert by adding our unique Vent Extension.

view doorlite



2064 or 2264 Clear

- No more damaged screens from pets

• Venting in middle of door allows for easier operation

 Extensions interlocks with our 2036 or 2236 creating a full

Clear and Internal Grid Doorlites



764 / 2064 or 2264 / 764 White Internal Grid

Need more performance in your doorlite... Consider



Cardinal LoE²-272 Glass



Available in the clear and white internal grid options, the insulating value of Cardinal's LoE2-272 patented coating is nearly double that of an ordinary insulated glass unit. In winter, LoE2-272 reflects heat back into the room. In summer, it rejects the sun's heat and damaging UV rays. The coating is virtually invisible to the eye yet blocks 84% of the sun's harmful ultraviolet rays. In fact, LoE-272 is the clearest, highest performing glass you can buy.

Some items are special order. For a complete list of sizes, glass and grid options available in your area, contact your dealer for more information.

CLEAR ONE LITE































Want privacy in your doorlite... Consider these obscure glass options
















Satin Etch

Delta Frost Glue Chip

 $^{^{*}}$ Shown in the Plastpro Craftsman 6 panel fiberglass door. Only available in 2/10 & 3/0 x 6/8.

^{**} Shown as Plastpro Shaker 3 panel fiberglass door. Available in 2/8, $2/10 \& 3/0 \times 6/8$.

TRADITIONAL



2236 9L



0836 3L



2236 9L



0848 4L



2248 12L



0764 5L



2064 15L 2264 15L



2215** 3L



2215** 6L





2515* 6L



221OSB 4L

- * Shown in the Plastpro Craftsman 6 panel fiberglass door. Only available in 2/10 & 3/0 x 6/8. Not available in steel.
- ** Shown in the Plastpro Shaker 3 panel fiberglass door. Available in 2/8, 2/10 & 3/0 x 6/8.

PRAIRIE



2236 9L

O836 6L



2236 9L



0848 6L



2248 9L



0764 6L



2064 9L



2264 9L

STANDARD GRIDS

Indicate bar preference when ordering.



5/8" x 1/4" Flat Bar White



5/8" x 5/16" Contour Bar White (Georgian Bar)

SPECIAL ORDER **GRIDS**

Additional grid options available in various colours, sizes and patterns, contact your dealer for more information

Entrance Configuration

DOOR ENTRIES

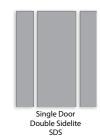
The following drawings represent the more commonly used door and sidelite entrance configurations. Our doorlites come in a variety of sizes as well, so we recommend that you speak with your dealer to determine what combinations will work best for you and your entrance.








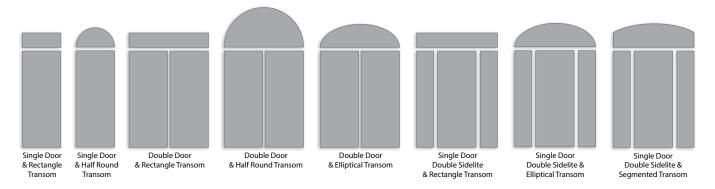






TRANSOMS

Whether you have a single door or something more, transoms are another way to allow more light into your home. Your transom requirements may well be unique to your particular situation. At Trimlite, we recognize this. So, we make every transom to your specifications, giving you the flexibility to choose the design* you want in the shape you need. Rectangle, half round, segmental or something else... let's create the design and shape that will be perfect for you!



Note: Transoms are a Special Order item. Please contact your dealer for availability. *Some designs are not available. Please consult our product brochure for availability.

Doorlites featured in either smooth (white) or woodgrain (stained) fiberglass doors. Some exceptions apply. Door slabs supplied by Plastpro, inc., a leading manufacturer of fiberglass door products. Contact your dealer for a complete list of Plastpro products available in your area.



Design your entrance using the following suggestions as your guide. Contact your dealer for more information.

DOOR	SIDELITE OPTIONS	DOOR	SIDELITE OPTIONS
O718	O836 O764	2080 or 2280	0880
O836x2	O836 O764	2208	O836 O764
2036 or 2236	O836 O764	2215	O764
O848x2	O848 O764	2515	0764
2248	O848 O764	O842RD	0764
0764x2	0764	1842OV	O764
2064 or 2264	O764	221OC	O836 O764
O880x2	O880	221OSB	O836 O764

Indicates an 8-foot High Entrance

Please refer to the following guide to confirm what sizes are available in our different product choices. Contact your dealer for product availability in your area.

NAME			SIZES																						
	PAGE	0718	0836	2036	2236	0848	2248	0764	2064	2264	0880 (8ft)	228O (8ft)	2208	2215	2515	0842RD	18420V	2210SB	2210C	Transom	Brass	Patina	Zinc	Forged Iron	Privacy
Adelaide	18																								8
Artisan	22																								7
Auburn	16																								7
Canterbury	33																								8
Everton	34																								7
Granville	8																								7
Harlow	22																								8
Hollister	14																								7
Lexington	30																								5
Madison	27																								8
Modena	12																								7
Niagara	26	•																							7
Pinehurst	36																								9
Riverton	38																								8
Royston	32																								8
Star	39																								4
Sullivan	10																								8
Verona	37																								9
Waterton	11																								5
West Coast	*																								6

^{*}West Coast: Not shown in brochure but available for viewing on our website. Contact your dealer for availability.

Note: Due to ongoing product development we reserve the right to make changes in design, materials and specifications without notice.





Canada

WEST SURREY, BC

T 604.533.4111 **TF** 877.533.4111 **F** 604.533.2026

EASTBURLINGTON, ON

T 905.335.1559 TF 888.335.1559 F 905.335.6464 DEALER STAMP

USA

WEST RENTON, WA

T 425.251.8685 **TF** 800.929.3371 **F** 604.533.2026

EAST ASHTABULA, OH TF 800.929.3371



www.trimlite.com

info@trimlite.com